## Table decorations for faith celebrations


## Instructions No. 2464

Difficulty: Beginner

Working time: 4 Hours

The year offers all kinds of occasions and opportunities for handicrafts. So do celebrations of faith such as confirmation and communion. In these instructions, we show you several ideas for atmospheric and coordinated table decorations.








- 3. Stamp the stamp motif onto white cardboard, cut it out and glue it in place with 3D adhesive pads.
- 4. Finally, paint on a pennant, cut it out, label it and stick it to the box with craft glue.

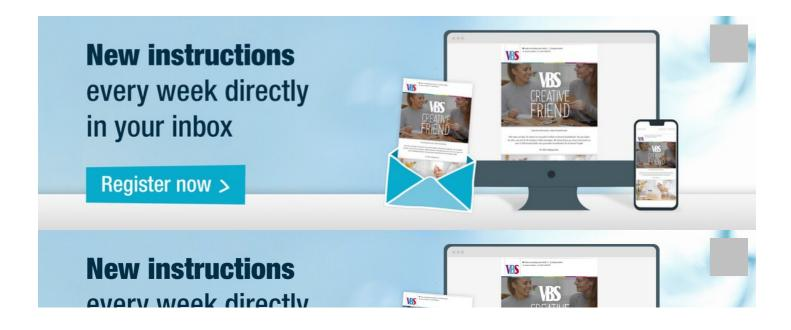
## Must Have



Motif cardboard assortment "Confirmation

7,70 CHF
(1 m2 = 34,22 CHF)
Item
details
Quantity:

Add to shopping cart



## in your inbox





14/00	ITIK Pads IVIAKE I INODIE BIUE	1
120159	VBS Painting sponge "Stencilling Gnome", 3 pieces	1
133722	Folding board for cards, envelopes & boxes	1
118699	VBS Saving set "3D adhesive accessories", 10 pcs.	1
111065	VBS Handicraft glue	1
130134	VBS Universal ruler	1
762410	Pigma Micron case, set of 3	1
717632	VBS Memo holder "Circle", 10 pieces	1
15755	VBS Paper box whiteLarge	1
54423811	Wooden stamp "Our Father"	1